Simply Silent™ DX150 6"/150mm axial extract fan range



The Simply Silent™ DX150 intermittent extract fan range is designed for those looking for something conventional, with a modern twist. These fans control humidity, odours and mould growth effectively in kitchens, utility rooms, larger bathrooms and individual offices. Suitable for both wall and ceiling fitting. The DX150 range has two speeds, selectable at install.

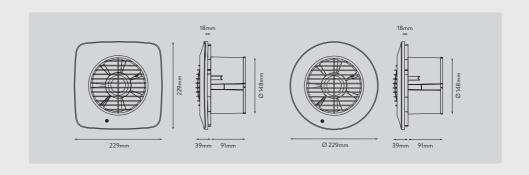






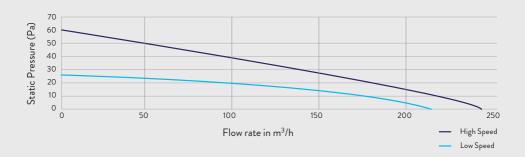






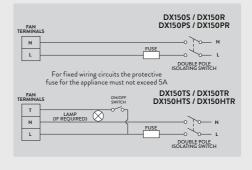
Product Features	DX150S	DX150TS	DX150PS	DX150HTS	DX150R	DX150TR	DX150PR	DX150HTR
Reference Number	93070AW	93072AW	93074AW	93076AW	93071AW	93073AW	93075AW	93077AW
Design	•	•	•	•	•	•	•	•
Standard	1				1			
Timer (adjustable 30s – 30mins)		1		1		1		1
Pullcord			1				1	
Humidistat				1				1
Backdraught Shutter	1	1	1	1	1	1	1	1

Product Selector	DX150
Speeds	2
Extract Performance (I/s)	60/67
Extract Performance (m³/h)	214/241
Electrical Power Rating (W)	15/22.6
Specific Fan Power (SFP) (W/I/s)	0.25/0.34
Sound Pressure Level (dBA@3m)	39/42
IP Rating	IPX4



Low Speed				
Static Pressure (Pa)	Flow rate in m ³ /h			
0	213.66			
2.6	203.27			
5.4	191.70			
8	179.38			
11.5	166.15			
13.6	151.76			
16.3	135.85			
18.3	117.79			
20.2	96.36			
21.3	68.40			
25.3	0.00			

High Speed				
Static Pressure (Pa)	Flow rate in m ³ /h			
0	241.10			
5.5	228.76			
9.8	215.72			
14.5	201.85			
18.3	186.94			
22	170.74			
25.1	152.82			
29.3	132.49			
35	108.37			
42.2	76.90			
59.6	0.00			



Check out our full range of Bathroom Accessories

Heated Towel Rails
Bathroom Extractor Fans
Bathroom Lighting

Bathroom Accessory Sets

Shower Seats

Grab Rails

Shower Curtains

Toilet Brushes

Bathroom Cleaning Products

Wall Mounted Bathroom Accessories

Robe Hooks

Bathroom Tumblers

Toilet Roll Holders

Soap Dishes

Towel Rings

Shower Caddies

Bathroom Mirrors

Standard Bathroom Mirrors

LED Bathroom Mirrors

Shaving Mirrors

