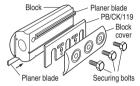
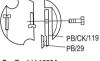
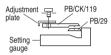
CONVERSION KIT PR/CK/119 FOR PR/29

The conversion kit replaces the setting plate on the planer. The adjustment plate supplied with some planer models can then be fitted to the conversion kit, which separates the cutting edge from the block. When the blade is fitted the assembled part can be adjusted following the planer manufacturers instruction manual.

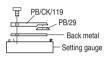




For Rvobi L1323A. HL-82 Old Makita1900B



For Makita 1100, 1125, 1900, 1923B



For Hitachi F20, FU20

INTENDED USE


This conversion kit set is intended to be used in certain portable power planers to allow PB/29 to be fitted.



Unplug machine when fitting blades or undertaking any maintenance. Never use dull blades. Always refer to manufacturers instructions when making adjustments and when using power planers.

Fitting Reversible Blades:

- 1. Undo securing bolts half to one turn & slide out blade
- 2. Fit new blade & push blade back into its correct seating position.
- 3. Check side clearance & tighten securing bolts.
- 4. Check blades are level to back shoe of planer.
- Re-check tightness of securing holts
- Rotate block to ensure blades do. not foul.





Tools Ltd.

Technical Support: 0044(0)1923 224681 technical@trendm.co.uk www.trend-uk.com

routing technology

