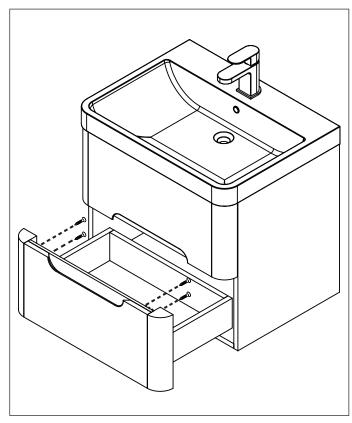
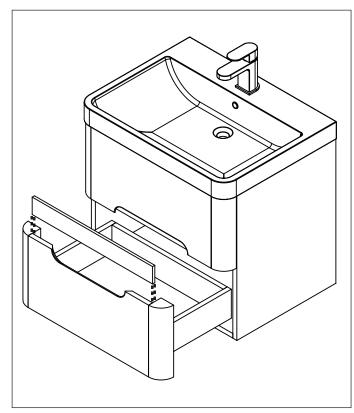


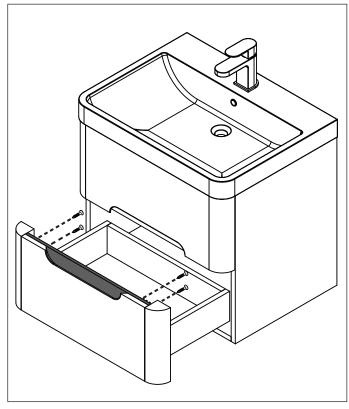
Planet Colour Insert
Installation Instructions



1. Open drawer and remove four fixing screws holding the existing insert. Keep screws safe for re-use.



2. Remove insert and replace with selected colour insert



3. Use the four screws to re-attached the new colour insert.