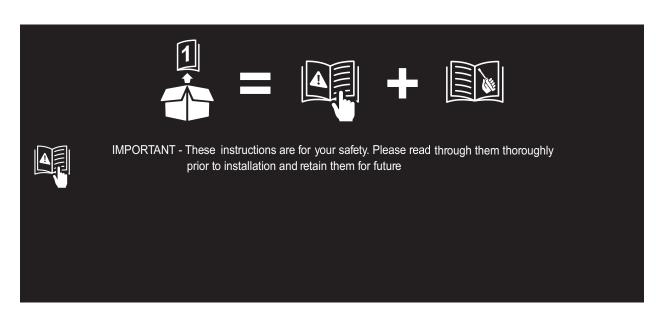


BQ-BF-17



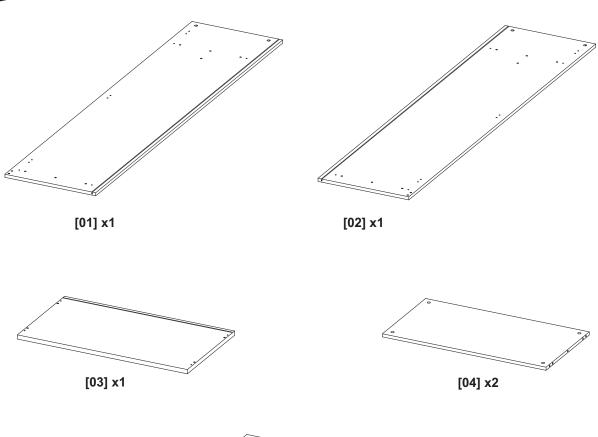


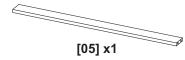
Contents	02
Safety	05
Installation	06
Care and Maintenance	16

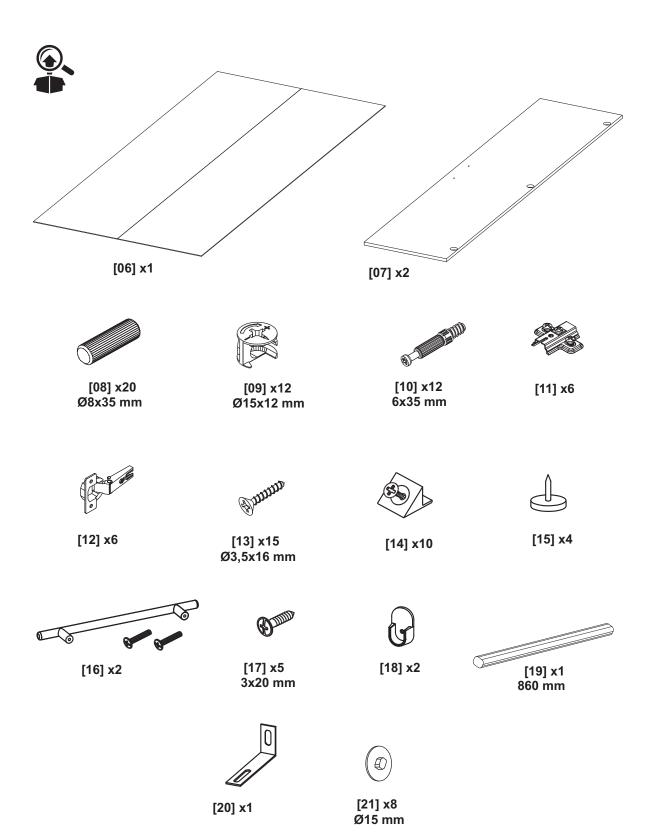














## **⚠** Safety

## **EN** Before you start

- Check the pack and make sure that you have all parts listed above. If not contact your local store who will be able to help you.
- When you are ready to start, make sure that you have the right tools on hand, plenty of space and a clean dry area for furniture assembly.
- Ensure there are no hidden service pipes and cables where you intend to drill.
- · We do not recommend the use of power screwdrivers for the assembly of this product.
- Always ensure that screws locate exactly into pre-drilled pilot holes.
- Take care not to overtighten any of the screws.

CAUTION: Screws and wall plugs not included, if you are unsure, take professional advice.

## **Safety**

### **IMPORTANT - RETAIN** THIS INFORMATION FOR FUTURE REFERENCE: READ CAREFULLY.

- For domestic use only.
- The maximum loads shown may be lower depending on wall condition.
- Installation must be carried out following the manufacturer's instructions exactly.

 Make sure that the wall mounting furniture is mounted on the wall in an adequate manner.

WARNING: In order to prevent falling down this product must be used with the wall attachment device provided. WARNING: Installation must be performed by a competent person only. This product could be dangerous, cause injury or damage to property if incorrectly installed.

Some parts could be hazardous to small children.

- Keep all parts out of reach and do not leave children unattended in the assembly area.
- Prevent children from climbing or hanging on the drawers, doors or shelves.
- If you are in any doubts as to how to install this product, consult a technically competent person.

**CAUTION:** Always ensure the product is securely fitted before use.

• Do not allow children to play with this product.



[01] x1



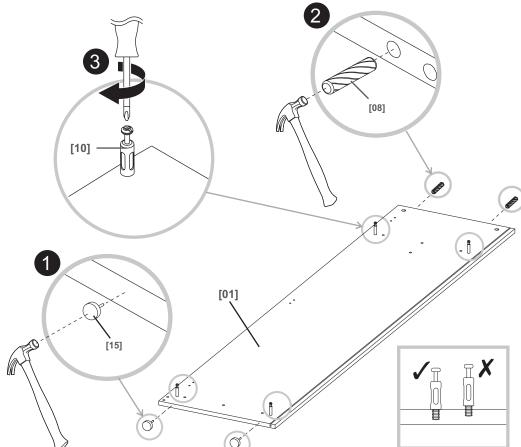
[15] x2



[10] x4 6x35 mm



[08] x2 Ø8x35 mm





[01] x1



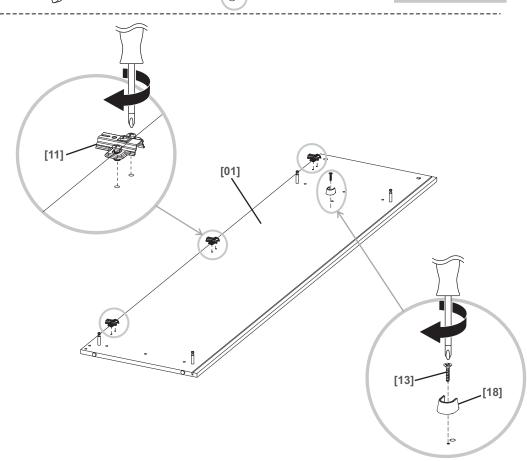
[13] x1 Ø3,5x16 mm



[18] x1



[11] x3









[02] x1



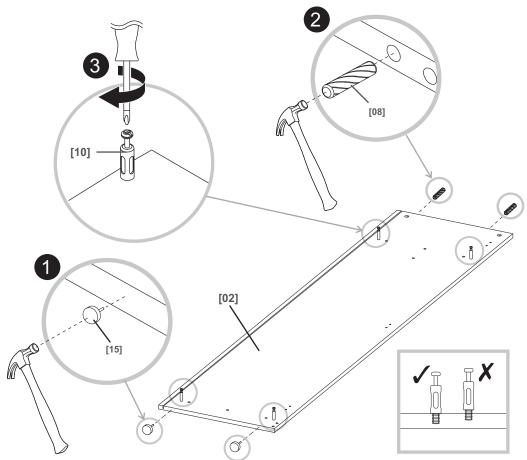
[15] x2



[10] x4 6x35 mm



[08] x2 Ø8x35 mm





[02] x1



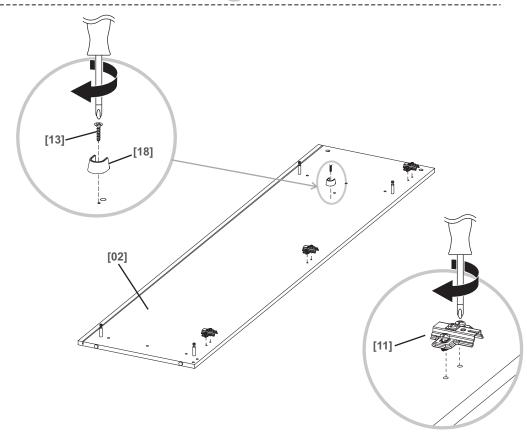
[13] x1 Ø3,5x16 mm



[18] x1



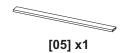
[11] x3



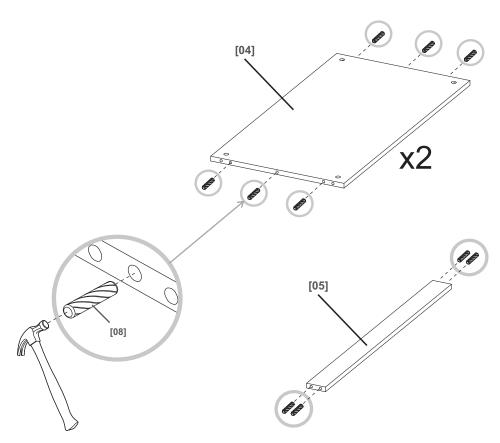


05







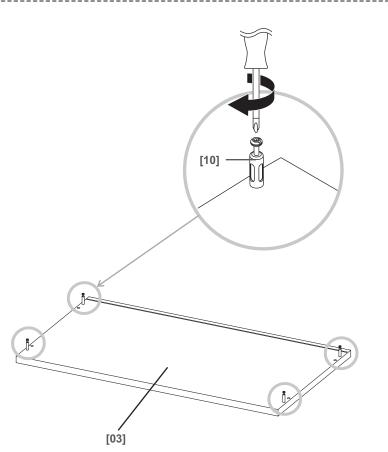




[03] x1



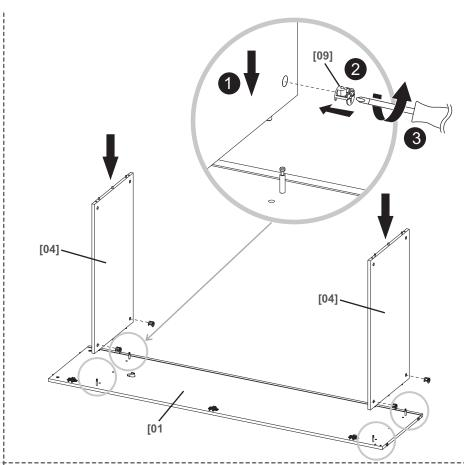
[10] x4 6x35 mm







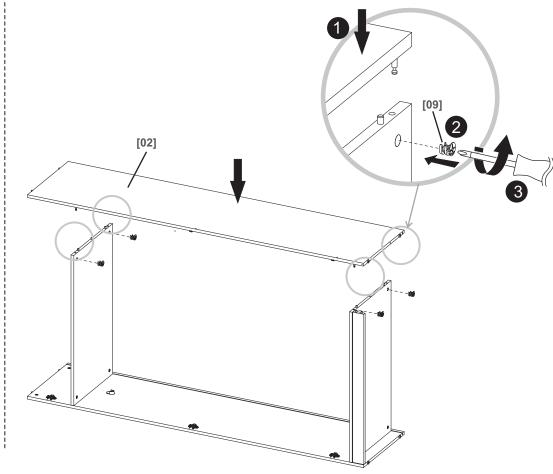
[09] x4 Ø15x12 mm



80



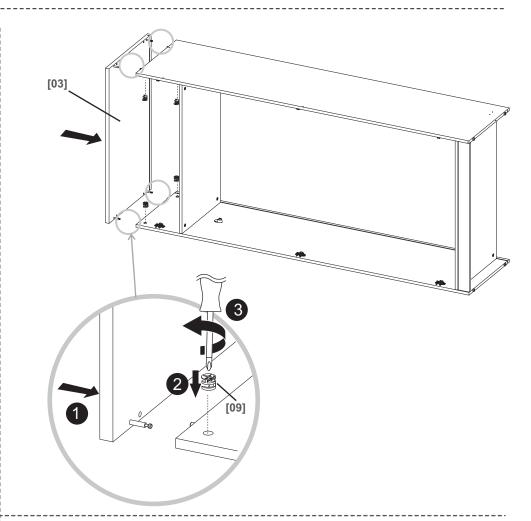
[09] x4 Ø15x12 mm

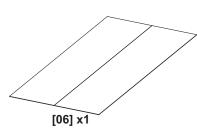


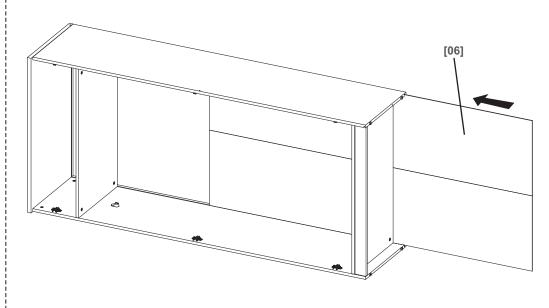




[09] x4 Ø15x12 mm







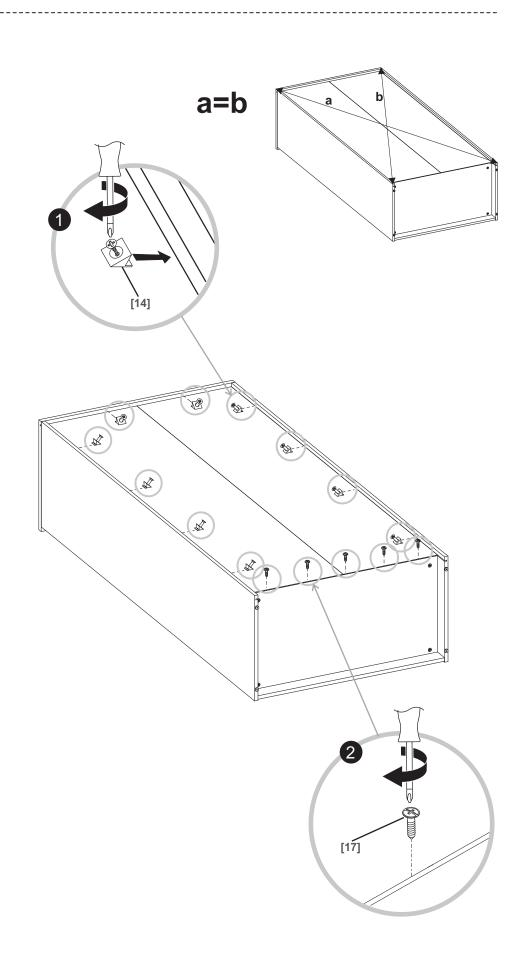




[14] x10



[17] x5 3x20 mm





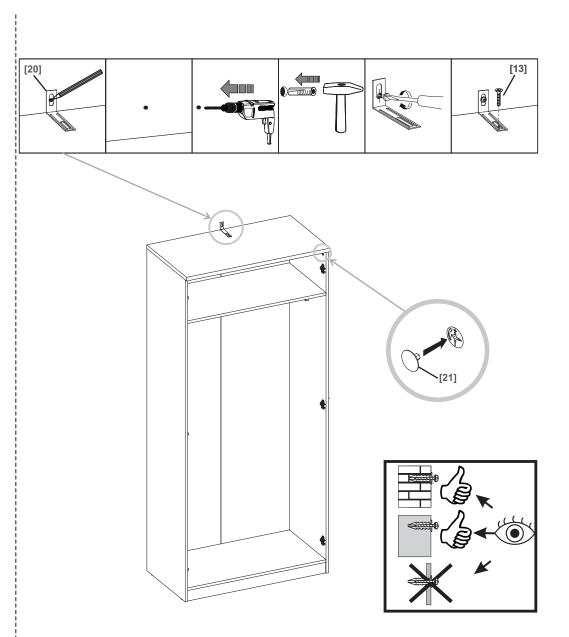
[20] x1



[13] x1 Ø3,5x16 mm



[21] x8 Ø15 mm





Attention: Screws and wall plugs not included, if you are unsure, take professional advice.





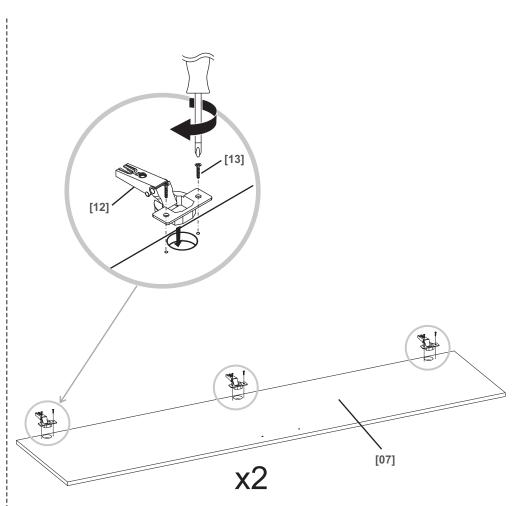
[07] x2



[12] x6



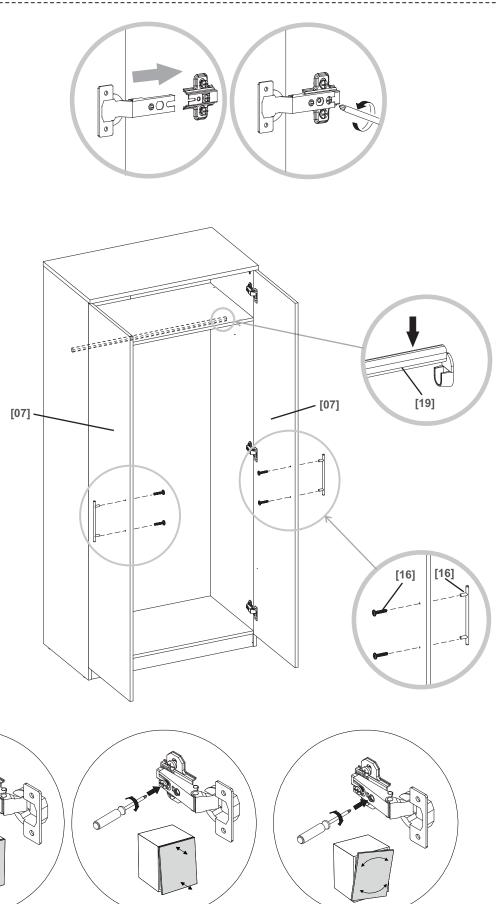
[13] x12 Ø3,5x16 mm

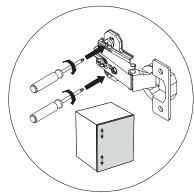


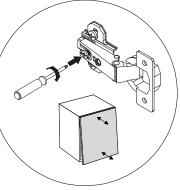


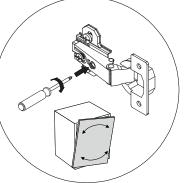


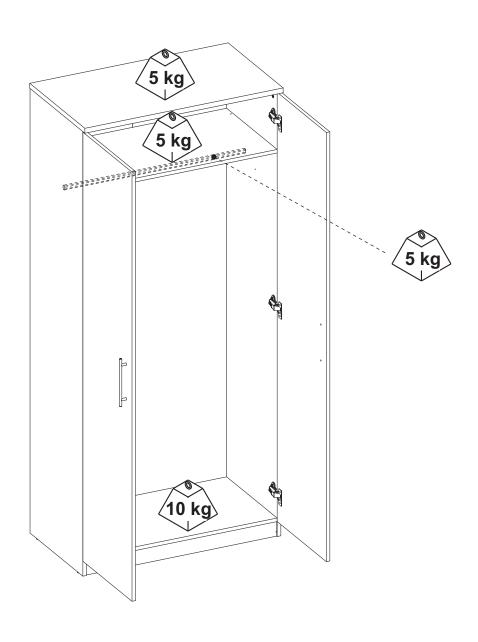












doubts about its fitness for purpose.

Addresses 17

Manufacturer • Fabricant • Producent • Producător • Fabricante:

### **UK Manufacturer:**

Kingfisher International Products Limited, 3 Sheldon Square, London, W2 6PX, United Kingdom

### **EU Manufacturer:**

Kingfisher International Products B.V. Rapenburgerstraat 175E 1011 VM Amsterdam The Netherlands www.kingfisher.com/products

EN www.diy.com

www.diy.com/diy/ireland

To view instruction manuals online, visit www.kingfisher.com/products

FR www.castorama.fr www.bricodepot.fr

Pour consulter les manuels d'instructions en ligne, rendez-vous sur le site www.kingfisher.com/products

PL www.castorama.pl

Aby zapoznać się z instrukcją obsługi online, odwiedź stronę www.kingfisher.com/products

RO www.bricodepot.ro

Pentru a consulta manualele de instrucțiuni online, vizitați www.kingfisher.com/products

ES www.bricodepot.es

Para consultar los manuales de instrucciones en línea, visite www.kingfisher.com/products

PT www.bricodepot.pt

Para consultar manuais de instruções online, visite www.kingfisher.com/products

### TR İthalatçı Firma:

KOÇTAŞ YAPI MARKETLERİ TİC. A.Ş. Taşdelen Mah. Sırrı Çelik Bulvarı No:5 34788 Taşdelen/Çekmeköy/İSTANBUL

Tel: +90 216 4300300 Faks: +90 216 4844313 www.koctas.com.tr

Kullanım kılavuzuna internet üzerinden ulaşmak için www.kingfisher.com/products adresini ziyaret edin

Yetkili servis istasyonları ve yedek parça temini için aşağıda yer alan Koçtaş Müşteri Hattı ve Koçtaş Genel Müdürlük irtibat bilgilerinden faydalanınız.

KOÇTAŞ MÜŞTERİ HİZMETLERİ 0850 209 50 50